



SPECIFICATION FOR APPROVAL

CUST	CUSTOMER'S APPROVAL CHOP						
Approval's condition:							
Approved date:							

KINDLY RETURN A SET WITH YOUR COMPANY'S OFFICIAL STAMP ON APPROVAL OF THIS ITEM

CUSTOMER'S NAME:			
CUSTOMER'S MODEL NO:			
CUSTOMER'S PART NO.:			
DESCRIPTION:	PTC thermistor for over	vercurrent protection	1
Semitel'S MODEL NO. :	SCT1	00D	
VERSION:	А		
DATE :	2016.9.	29	
Attachments:	Prepared By	Checked By	Approved By
Product specificationSample Qty.:	Hebe 2016/9/29	Liang 2016/9/29	Alan 2016/9/29

Semitel International Ltd.	TEL: 886-2-86922121	FAX: 886-2-26483379
IWWW Semilelini Com	12F, No.183, Sec.1, Datong 22145, Taiwan	Rd., Xizhi Dist., New Taipei City



Revision Record

Version	Revision date	Revision for items	Reason For Revision
A	2016-9-29	New Revision	/

Semitel'S MODEL NO. :	SCT100D	CUSTOMER'S MODEL NO.:	
VERSION:	A	CUSTOMER'S PART NO. :	
DATE:	2016-9-29		

Semitel International Ltd.





1. Application scope

This product of the Positive Temperature Coefficient (PTC) is used for overcurrent protection. It is always applied in telecommunications.

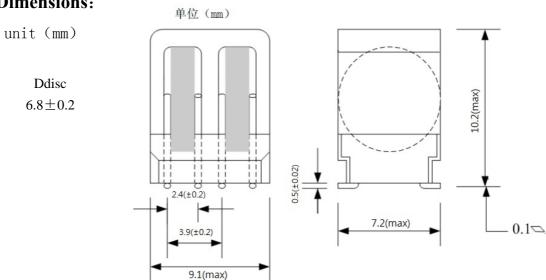
2. Cross-reference

YD/741-2002 Positive Temperature Coefficient (PTC) thermistor for overcurrent protection in telecommunications.

3. Mark

Marking change from SCT SCT 100D to S10D 100D

4. Dimensions:



5. Housing material

criteria: UL94 - V0 material: PPS

6. Environmental characteristics

Environment Temperature: $0 \sim +70 \,^{\circ}\text{C}$

≤95%HR (25°C)

86 ~ 106Kpa;

Semitel'S MODEL NO. :	SCT100D	CUSTOMER'S MODEL NO.:	
VERSION:	Α	CUSTOMER'S PART NO. :	
DATE:	2016-9-29		





7. Electrical Characteristics:

No.	Parameter	Test (Condition	Requirement
1	Rated Resistance (R _n)	2:	5±2℃	$10\pm20\%\Omega$ Resistance matching in housing 1.0Ω
2	No-operating Current Characteristic	25±2℃, DC60\	7, on 150mA, electrify 1h	Low resistance & ΔR/Rn ≤50%; Rn refers to rated zero-power resistance
3	operating Current	25± 2℃, DCe	60V, on 360mA	≤5min
		Initial current (A)	Limit current (A)	Max Operating Time (s)
4	Response time	1A	0.5A	≤3.8s
		0.5A	0.25A	≤25.0s
5	Surge current withstanding	10/1 Min shut-down cir Short-circuit pe	Circuit Current Ripple: 000µs, reuit voltage: 1.0KV, rak current: 25A, reamin, cycle 30times	$ \begin{array}{c} (R_2\text{-}R_1) \ /R_1 \leq 20\% \\ R_1\text{:the resistance before test} \\ R_2\text{:the resistance after test} \\ \end{aligned}$
6	Ac life	Ac 250V, ini	tial current 1.0A, n 60s, cycle: 20 times	$ (R_2-R_1) /R_1 \le 20\%$ R ₁ :the resistance before test R ₂ :the resistance after test
7	Overvoltage Withstanding	Ac 250V, initial current 1.0A, electrify 15min, once		$ (R_2-R_1)/R_1 \le 20\%$ R_1 :the resistance before test R_2 :the resistance after test
8	Fail Mode	AC250V,RL=0,e	lectrify 15min , once	Circuit disconnected or High resistance is allowed ;Low resistance or fire is not allowed.

Notice:

- 1 .Before the test, all the test samples should be tested under the temperature condition of $25\pm2^{\circ}$ C and be kept for 30min under such temperature before test.
- 2. After the test of Capability of surge current resistance, capability of a.c current resistance, capability of voltage resistance, invalidation mode test, the samples should be kept under temperature condition of $25\pm2^{\circ}$ C for 2 hours, and then test its resistance.

Semitel'S MODEL NO. :	SCT100D	CUSTOMER'S MODEL NO.:	
VERSION:	Α	CUSTOMER'S PART NO.:	
DATE:	2016-9-29		





8. Environment test

No.	Item	Test condition	Requirement
1	Intensity of the down-lead	Add the axial stress on the down-lead of the sample gradually until 4.9N and last for 10s, then measure the value of its resistance.	(R2-R1) /R1 ≤20% R1:the resistance before test R2:the resistance after test
2	Solderability	Solder bath: temperature 235 $^{\circ}\text{C}$, Immerging time is 2±0.5s $^{\circ}$	Tinning must be well after testing.
3	Resistance of soldering heat	Solder bath: the temperature 350° C, immerging time is $3.5{\pm}0.5$ s, measure the value of its resistance	(R2-R1) /R1 ≤20% R1:the resistance before test R2:the resistance after test
4	Vibration	Rivet the sample on the test board. Increase the frequency from 10HZ to 55HZ within one minute. Make sure the displacement of swing is 0.75mm. Vibrate along two directions of X/Y respectively for 45minute. Measure the value of its resistance.	(R2-R1) /R1 ≤20% R1:the resistance before test R2:the resistance after test
5	Shock	Rivet the sample on the Collision Stand. Keep the acceleration at 100 m/s2 for 11ms. Vibrate the samples along two directions of X/Y respectively by the frequency of 60~80 time per minute and collide them for 1000 times. Measure the value of its resistance.	(R2-R1) /R1 ≤20% R1:the resistance before test R2:the resistance after test
6	Damp heat, steady state	Put the sample in the temperature of 40° C and humidity of 90%-95% and keep for 48hrs, Measure the value of its resistance.	(R2-R1) /R1 ≤20% R1:the resistance before test R2:the resistance after test
7	High Temperature	Put the sample under the temperature of 70°C and last for 2 h, Measure the value of its resistance.	(R2-R1) /R1 ≤20% R1:the resistance before test R2:the resistance after test
8	Low Temperature	Put the sample under the temperature of 0° C and last for 2 h. Measure the value of its resistance.	(R2-R1) /R1 ≤20% R1:the resistance before test R2:the resistance after test
9	Change of the temperature	Put the sample under the temperature of 0° C, high temperature 70° C, exposing for 30min, transfer for 2minute, circulate for 5 times, then measure the value of their resistance.	(R2-R1) /R1 ≤20% R1:the resistance before test R2:the resistance after test

Notice:

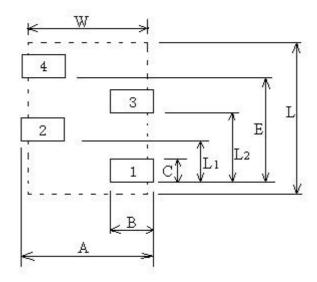
The samples shall be put under normal pressure and $25\pm2\,^{\circ}\mathrm{C}$ for 2h after the test. And then check the value of its resistance.

Semitel'S MODEL NO. :	SCT100D	CUSTOMER'S MODEL NO.:	
VERSION:	Α	CUSTOMER'S PART NO.:	
DATE:	2016-9-29		



9. Ecommended solder pad layout

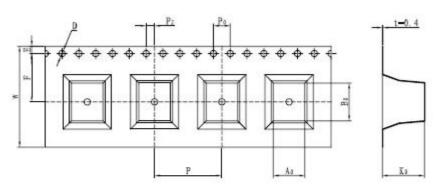
unit (mm).



L	W	L1	L2	A	В	C	Е
Max.9.1	Max.7.2	2.4	3.9	8.2	3.2	2.0	6.3

10. Packaging

Blister tape, 400PCS/reel in.



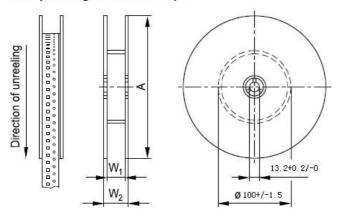
모+	W	A0	B0	K0	t
尺寸	24±0.5	7.5±0.2	9.0±0.2	10.0±0.2	0.5±0.15
	D	P2	P0	F	E
尺寸	1.5	2.0	4.0	11.5	1.75

Semitel'S MODEL NO. :	SCT100D	CUSTOMER'S MODEL NO.:	
VERSION:	Α	CUSTOMER'S PART NO. :	
DATE:	2016-9-29		

Semitel International Ltd.



Reel packing for 24-mm tape



24-mm tape

Dimension	330 -mm reel	
A	330 -2/+0	
W ₁	24.4 min.	
W_2	30.4 max.	

11. Storage

The production should be in the environment of good ventilation. The indoor temperature is $-10^{\circ}\text{C} \sim +55^{\circ}\text{C}$, and the relative humidity $\leq 85\%$ (at 25°C), without acid, alkali and other harmful impurity.

Storage period: 1 years

12. Transportation

Packing products adapts modern transportation vehicle.

13. Introductions

- 13.1 We should inform customer in advance and get approval if there is any change in any design, process, materials and other aspects which will might impact on device performance.
- 13.2 It must be recognized by Development Department before updating the Specification.
- 13.3 Power of interpretation for this specification belongs to Development Department.
- 13.4 If there is any controversy between both sides of supplier and demander, this specification is arbitration.
- 13.5 To ensure that both sides of supplier and demander communicate and solve the questions quickly, please inform our company as soon as you have any doubt to the specification.
- 13.6 Please send back the specification after your receive it. The address is on the cover of this specification. If you place the purchase order without passing back, it's deemed to have your confirmed to this specification.

Semitel'S MODEL NO. :	SCT100D	CUSTOMER'S MODEL NO.:	
VERSION:	Α	CUSTOMER'S PART NO. :	
DATE:	2016-9-29		